

# 22-23 Climate Survey for Students

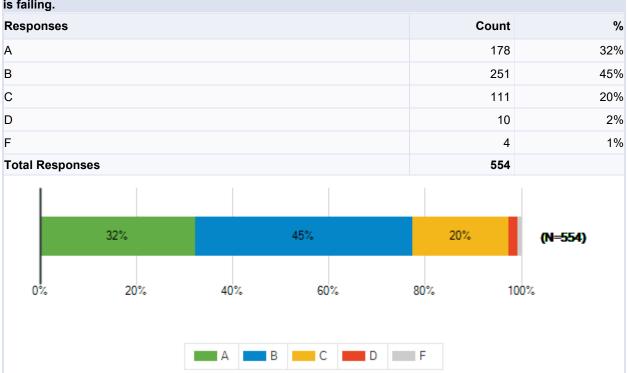
**Survey Results** 

#### **Reading Junior High**

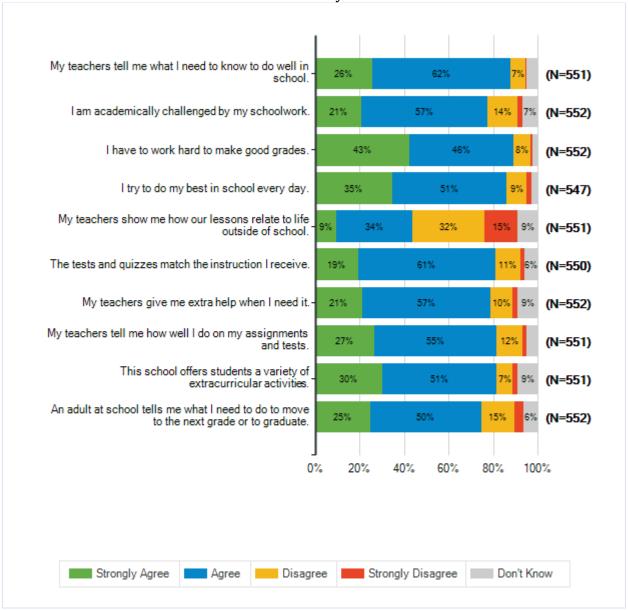
Lamar Consolidated ISD February 1 - March 21, 2023



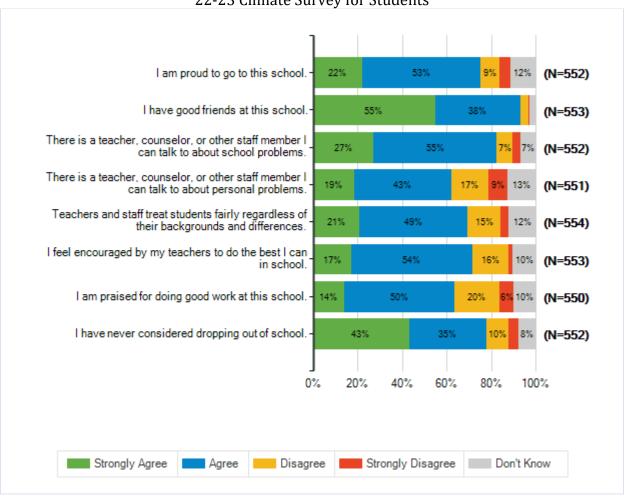
Students receive grades of A, B, C, D or F to report the quality of their work. What grade would you give the overall quality of the education at your school? On this scale, A represents outstanding, C is average and F is failing.



&r	bsp						
Нс	w strongly do you agree or d	lisagree wit	h each of th	e following sta	atements?		
		Strongly Agree	Agree	Disagree	Strongly Disagree	Don't Know	Total Responses
	My teachers tell me what I	142	342	37	3	27	
(a)	need to know to do well in school.	26%	62%	7%	1%	5%	551
	I am academically challenged	115	312	75	13	37	
(b)	by my schoolwork.	21%	57%	14%	2%	7%	552
	I have to work hard to make	235	256	43	6	12	
(c)	good grades.	43%	46%	8%	1%	2%	552
	I true to do mue boot in cobool	191	280	48	12	16	
(d)	I try to do my best in school every day.	35%	51%	9%	2%	3%	547
	My teachers show me how	52	190	178	81	50	
(e)	our lessons relate to life outside of school.	9%	34%	32%	15%	9%	551
	The tests and guizzes metals	107	338	63	8	34	
(f)	The tests and quizzes match the instruction I receive.	19%	61%	11%	1%	6%	550
	Musta a have sive was avere	117	317	56	11	51	
(g)	My teachers give me extra help when I need it.	21%	57%	10%	2%	9%	552
	My teachers tell me how well	147	301	66	8	29	
(h)	I do on my assignments and tests.	27%	55%	12%	1%	5%	551
	This school offers students a	166	283	40	11	51	
(i)	variety of extracurricular activities.	30%	51%	7%	2%	9%	551
	An adult at school tells me	138	274	81	24	35	
(j)	what I need to do to move to the next grade or to graduate.	25%	50%	15%	4%	6%	552



&r	nbsp						
Но	ow strongly do you agree or d	lisagree wit	h each of th	e following st	atements?		
		Strongly Agree	Agree	Disagree	Strongly Disagree	Don't Know	Total Responses
	I am proud to go to this	122	292	49	25	64	
(a)	school.	22%	53%	9%	5%	12%	552
	I have good friends at this	303	212	21	1	16	
(b)	school.	55%	38%	4%	0%	3%	553
	There is a teacher, counselor,	151	304	40	19	38	
(c)	or other staff member I can talk to about school problems.	27%	55%	7%	3%	7%	552
	There is a teacher, counselor, or other staff member I can	103	239	92	47	70	
(d)	talk to about personal problems.	19%	43%	17%	9%	13%	551
	Teachers and staff treat students fairly regardless of	116	269	81	21	67	
(e)	their backgrounds and differences.	21%	49%	15%	4%	12%	554
	I feel encouraged by my	96	299	90	11	57	
(f)	teachers to do the best I can in school.	17%	54%	16%	2%	10%	553
	Lam project for doing good	77	273	110	35	55	
(g)	I am praised for doing good work at this school.	14%	50%	20%	6%	10%	550
	I have never considered	238	191	55	26	42	
(h)	dropping out of school.	43%	35%	10%	5%	8%	552

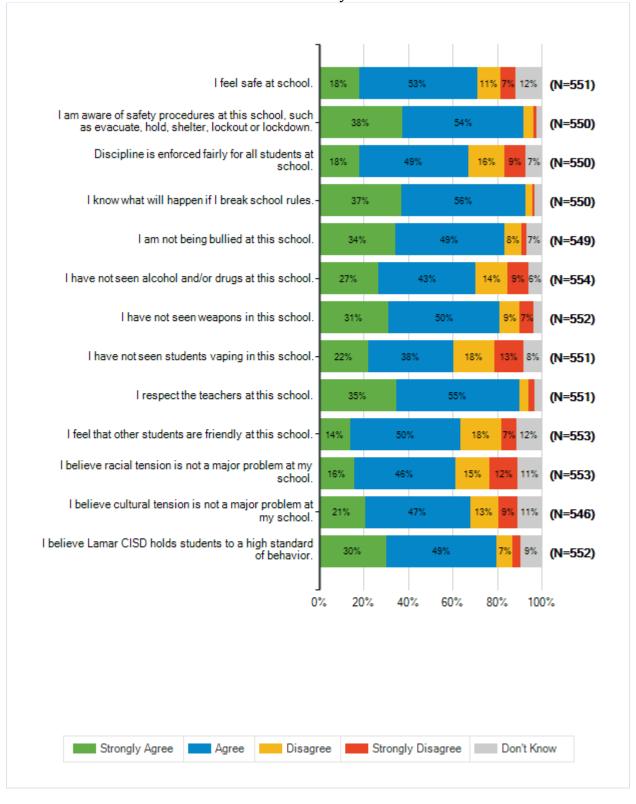


	ibsp	lloogras with	h sook of the	fallovika 4	ntomorto?		
HC	ow strongly do you agree or d	Strongly Agree	Agree	Disagree	Strongly Disagree	Don't Know	Total Response
	I receive support that	66	329	65	18	74	
(a)	addresses my individual needs.	12%	60%	12%	3%	13%	552
	I receive the support I need to	114	329	54	11	44	
b)	prepare for the next grade level/life after high school.	21%	60%	10%	2%	8%	552
		105	334	50	8	54	
c)	My teacher(s) is/are available when needed.	19%	61%	9%	1%	10%	551
		100	264	109	27	51	
d)	I adapt to changes easily.	18%	48%	20%	5%	9%	551
		84	239	121	63	44	
e)	I handle frustrations well.	15%	43%	22%	11%	8%	551
	I can complete all my	110	287	83	22	49	
(f)	assignments in a timely manner.	20%	52%	15%	4%	9%	551
	I receive support that addres	ed to prepare	for the next	21%	60%		(N=552) (N=552)
	grade le	evel/life after l	high school.	21.00	55.5	(0.0	N-332)
	My teacher(s) is/ar	e available w	hen needed	19%	61%	9% 10%	(N=551)
	I	adapt to cha	nges easily	18%	48%	20% 9% (	(N=551)
		l handle frust	rations well	15% 43	3% 22	11% 8%	N=551)
	I can complete all my assign	ments in a tim	nely manner	20%	52%	15% 9%	(N=551)
				5 20% 4	40% 60%	80% 100%	,
	Strongly Agree	Agree	Disagre	Ctron	gly Disagree	Don't Knov	и

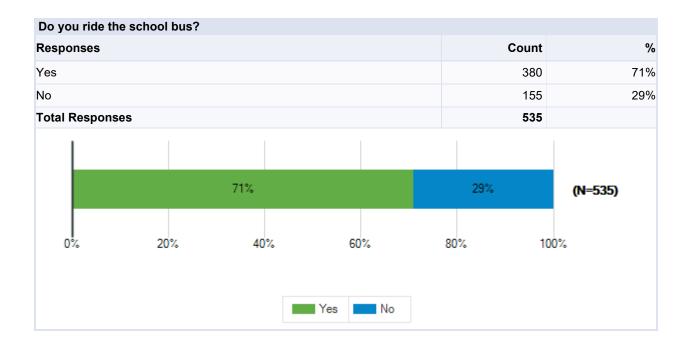
&r	nbsp						
Нс	ow strongly do you agree or d	lisagree with	each of the	following sta	tements?		
		Strongly Agree	Agree	Disagree	Strongly Disagree	Don't Know	Total Responses
	A principal, teacher, guidance counselor, or college &	0	0	0	0	0	
(a)	career facilitator has given me advice on how to apply for scholarships.	0%	0%	0%	0%	0%	0
	A principal, teacher, guidance counselor, or college & career facilitator has given	0	0	0	0	0	
(b)		0%	0%	0%	0%	0%	0
	A principal, teacher, guidance counselor, or college &	0	0	0	0	0	
(c)	career facilitator has explored post-high school career and education paths with me.	0%	0%	0%	0%	0%	0
	TI	here were n	o response	es to this qu	estion.		

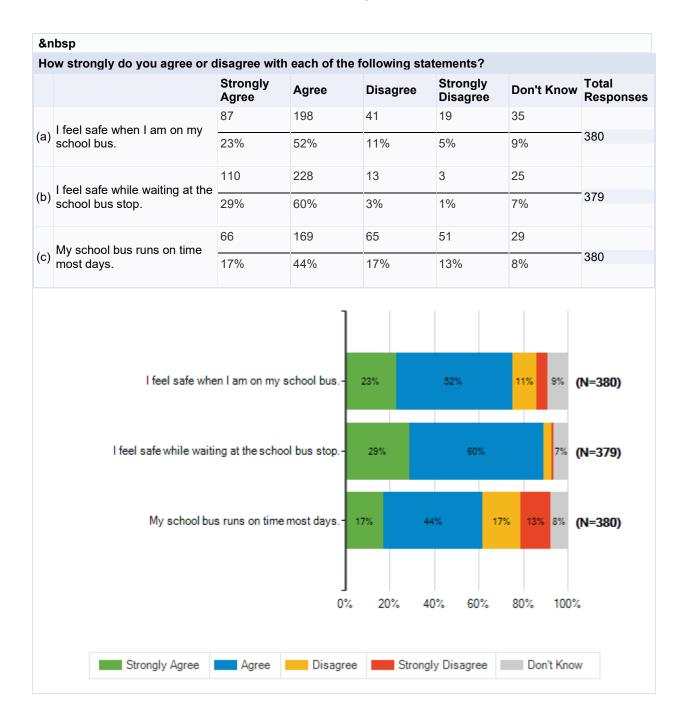
#### &nbsp How strongly do you agree or disagree with each of the following statements? **Strongly** Strongly Total Agree Disagree **Don't Know** Agree Disagree Responses 256 249 28 10 11 My parents/guardians ask me about my day at school. 554 46% 5% 45% 2% 2% 128 259 111 20 36 My parents/guardians (b) participate in school activities 554 23% 47% 20% 4% 6% with me. My parents/guardians 141 247 71 10 84 (c) communicate with my teachers about how I am 553 25% 45% 13% 2% 15% doing in school. My parents/guardians or 238 259 22 14 20 other family members help 553 me with my homework if I 43% 47% 4% 3% 4% ask. My parents/guardians ask me about my day at school. -46% 45% (N=554) My parents/guardians participate in school activities 23% 47% 20% (N=554)with me. My parents/guardians communicate with my teachers 25% 15% (N=553)about how I am doing in school. My parents/guardians or other family members help me 43% (N=553)with my homework if I ask. 0% 20% 40% 60% 80% 100% Strongly Agree Strongly Disagree Don't Know Agree Disagree

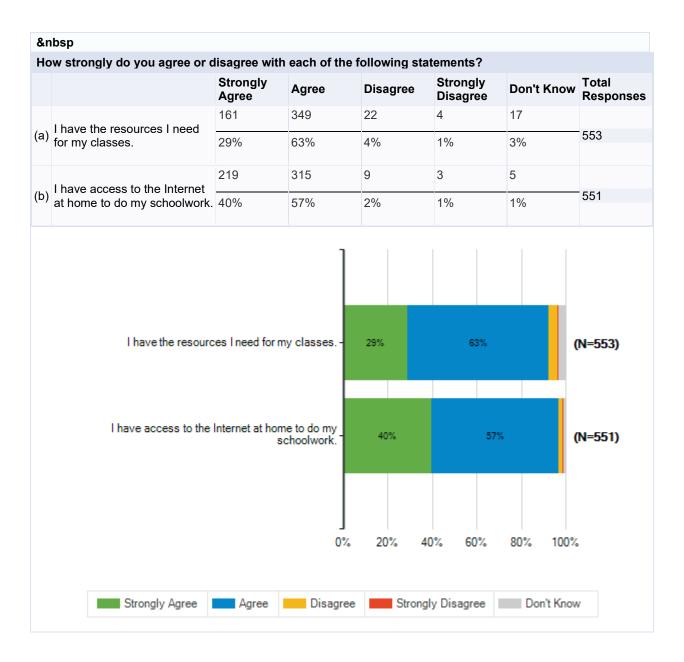
	bsp						
Но	w strongly do you agree or d			e following sta			Total
		Strongly Agree	Agree	Disagree	Strongly Disagree	Don't Know	Total Responses
		99	292	58	36	66	
(a)	I feel safe at school.	18%	53%	11%	7%	12%	551
	I am aware of safety procedures at this school,	207	298	24	7	14	
(b)	such as evacuate, hold, shelter, lockout or lockdown.	38%	54%	4%	1%	3%	550
	Discipling is enforced fairly	99	271	88	52	40	
(c)	Discipline is enforced fairly for all students at school.	18%	49%	16%	9%	7%	550
	I know what will happen if I	203	307	17	4	19	
(d)	break school rules.	37%	56%	3%	1%	3%	550
	I am not being bullied at this	189	267	42	13	38	
(e)	school.	34%	49%	8%	2%	7%	549
	I have not seen alcohol	149	240	80	51	34	554
(f)	and/or drugs at this school.	27%	43%	14%	9%	6%	
	I have not seen weapons in	173	275	48	36	20	
(g)	this school.	31%	50%	9%	7%	4%	552
	I have not seen students	122	211	101	72	45	
(h)	vaping in this school.	22%	38%	18%	13%	8%	551
	I respect the teachers at this	191	305	23	13	19	
(i)	school.	35%	55%	4%	2%	3%	551
	I foul that ather attribute and	78	274	100	37	64	
(j)	I feel that other students are friendly at this school.	14%	50%	18%	7%	12%	553
	I believe racial tension is not	87	252	85	68	61	
(k)	a major problem at my school.	16%	46%	15%	12%	11%	553
(1)	I believe cultural tension is	113	257	69	47	60	- 10
(I)	not a major problem at my school.	21%	47%	13%	9%	11%	546
	I believe Lamar CISD holds	167	273	40	20	52	
(m)	students to a high standard of behavior.	30%	49%	7%	4%	9%	552

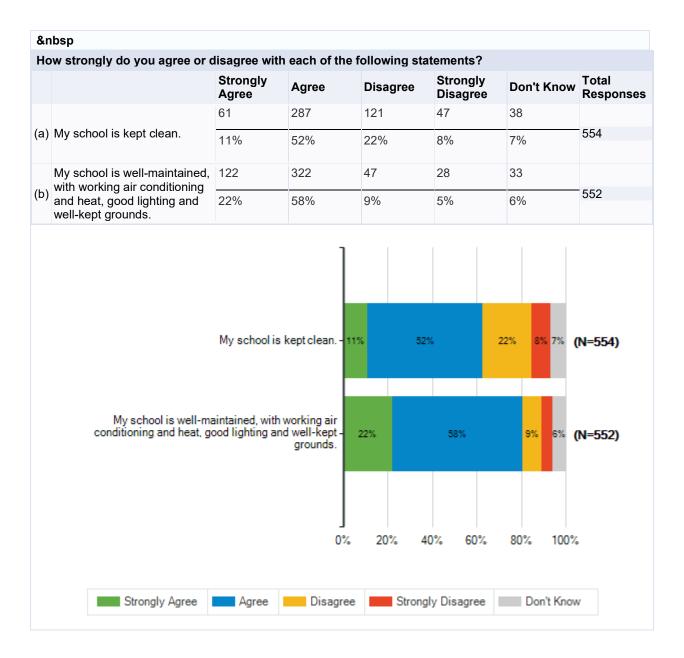


Bullying		Strongly Agree	Agree	Disagree	Strongly Disagree	Don't Know	Total Responses
	ll a teacher or other adult	•	267	46	25	96	Посрощос
that s that p to hel	someone is bullying me, person will do something lp.	22%	48%	8%	5%	17%	553
Stude	ents here make it clear	52	181	159	95	65	
that b	oullying is not tolerated.	9%	33%	29%	17%	12%	552
Toool	hers here make it clear	182	283	27	20	38	
that b	oullying is not tolerated.	33%	51%	5%	4%	7%	550
	If I tell a teacher or oth bullying me, that person v			22%	48%	8% 17% (	N=553)
		will do someth	ing to help.	22% % 33%	48% 29%		N=553) N=552)
	bullying me, that person v	will do someth	ing to help. The state of the s			17% 12% (	
	bullying me, that person v Students here make it	will do someth	lying is not tolerated.	% 33% 33%	29%	17% 12% (	N=552) N=550)



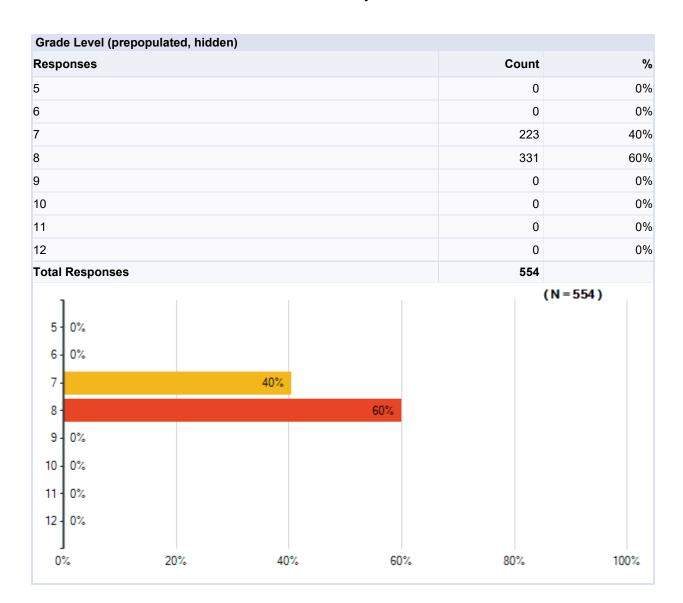


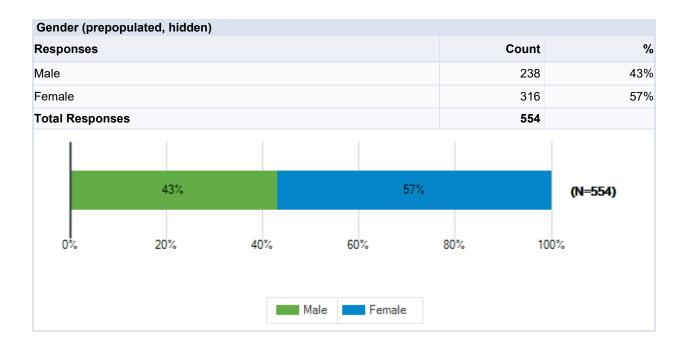


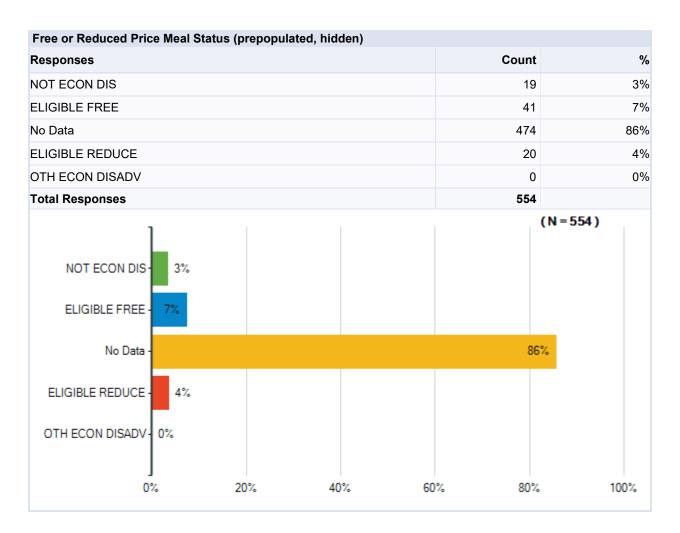


#### **Overall Perceptions of Equity** Thinking about Lamar CISD, how strongly do you agree or disagree with each of the following statements? **Strongly** Strongly **Total** Agree Disagree **Don't Know** Agree Disagree Responses 132 342 24 13 42 All students have equitable (a) access and opportunity to 553 4% 24% 62% 2% 8% succeed. 97 321 32 11 92 The district distributes (b) resources equitably to all 553 18% 58% 6% 2% 17% schools in the district. The campus equitably 117 328 34 8 66 represents students and (c) families of diverse 553 21% 59% 1% 12% 6% backgrounds. 92 295 42 11 112 (d) Curriculum materials are culturally diverse. 552 17% 53% 8% 2% 20% All students have equitable access and opportunity to 24% 62% (N=553)succeed. The district distributes resources equitably to all 58% (N=553)schools in the district. The campus equitably represents students and families 21% 59% 12% (N=553)of diverse backgrounds. Curriculum materials are culturally diverse. 53% 20% (N=552)0% 20% 40% 60% 80% 100% Strongly Agree Strongly Disagree Don't Know Agree Disagree

#### **Culture and Climate** Thinking about your school, how strongly do you agree or disagree with each of the following statements? Strongly Strongly Agree Disagree **Don't Know** Agree Disagree Responses 165 308 21 11 48 School leaders and staff at (a) my school are welcoming to 553 30% 56% 4% 2% 9% families of all cultures. 7 School leaders and staff at 324 53 155 15 my school are welcoming to 554 families of all economic 28% 58% 3% 1% 10% backgrounds. School leaders and staff at 157 316 18 11 52 my school are welcoming to (c) families of all 554 28% 2% 9% 57% 3% races/ethnicities. 314 20 8 155 54 School leaders and staff at (d) my school are welcoming to 551 28% 57% 4% 1% 10% families of all religions. School leaders and staff at 155 315 13 9 61 my school are welcoming to 553 families who speak 28% 57% 2% 2% 11% languages other than English. School leaders and staff at my school are welcoming to 30% 56% (N=553)families of all cultures. School leaders and staff at my school are welcoming to 28% 58% (N=554)families of all economic backgrounds. School leaders and staff at my school are welcoming to 28% 9% 57% (N=554)families of all races/ethnicities. School leaders and staff at my school are welcoming to 28% 57% (N=551)families of all religions. School leaders and staff at my school are welcoming to 28% 57% (N=553)families who speak languages other than English. 0% 20% 40% 60% 80% 100% Strongly Agree Agree Disagree Strongly Disagree Don't Know



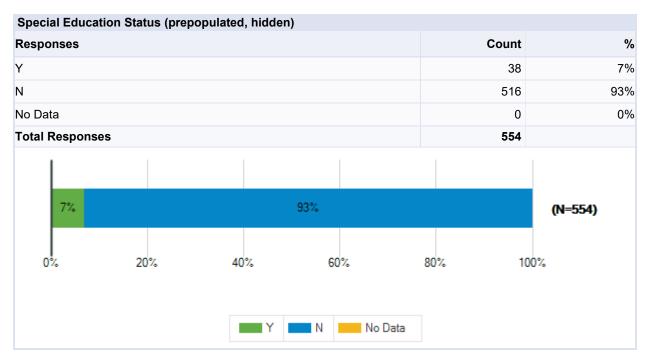


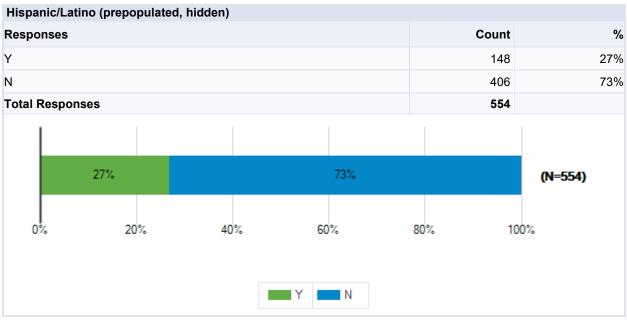


Language Spoken at Home(prepopulated, hidden)	Count	0/
Responses	Count	%
AFRIKAANS	0	0%
AKAN	0	0%
ALBANIAN, TOSK	0	0%
AMHARIC	0	0%
ARABIC	5	1%
BALINESE	0	0%
BENGALI	1	0%
BOSNIAN	0	0%
BURMESE	0	0%
CAMBODIAN	0	0%
CANTONESE	1	0%
CEBUANO	0	0%
CHAOCHOW/TEOCHIU	0	0%
CHINESE	0	0%
CROATIAN	0	0%
CROW	0	0%
CZECH	0	0%
EFIK	0	0%
ENGLISH	454	82%
ESKIMO	0	0%
ESTONIAN	0	0%
ETHIOPIC	1	0%
EWE	0	0%
FARSI	2	0%
FINNISH	0	0%
FRENCH	2	0%
FUKIEN/HOKKIEN	0	0%
GERMAN	0	0%
GUJARATI	2	0%
HAINANESE	0	0%
HAITIAN-CREOLE	0	0%
HAKKA	0	0%
HAUSA	0	0%
HEBREW	1	0%
HINDI	0	0%
HUNGARIAN	0	0%
IBO/IGBO	4	1%

22 25 diffiate but vey for betweenes		
INDONESIAN	0	0%
ITALIAN	1	0%
JAPANESE	0	0%
KACHE	0	0%
KONKANI	0	0%
KOREAN	0	0%
KRIO	0	0%
KURDISH	0	0%
LAOTIAN	0	0%
LINGALA	0	0%
LITHUANIAN	0	0%
LUGANDA	0	0%
MALAY	0	0%
MALAYALAM	1	0%
MANDARIN	12	2%
MANDE	0	0%
MARATHI	0	0%
NATIVE AMERICAN LANGUAGES	0	0%
NEPALI	0	0%
NORWEGIAN	0	0%
No Data	0	0%
ORIYA	0	0%
OTHER LANGUAGES	2	0%
PANJABI	1	0%
PASHTO	1	0%
PILIPINO	1	0%
POLISH	0	0%
PORTUGUESE	0	0%
RUSSIAN	3	1%
SAMOAN	0	0%
SERBIAN	0	0%
SHANGHAI	0	0%
SHONA	0	0%
SIKKIMESE	0	0%
SINDHI	0	0%
SINHALESE	0	0%
SOMALI	0	0%
SOTHO	0	0%
SPANISH	35	6%
SWAHILI	1	0%
SWEDISH	0	0%

TAIWANESE/FORMOSAN/MIN NAN	0	0%
TAMIL	0	0%
TELUGU	0	0%
THAI	1	0%
TIBETAN	0	0%
TIGRINYA	0	0%
TIWA	0	0%
TURKISH	0	0%
UKRAINIAN	0	0%
URDU	6	1%
VIETNAMESE	12	2%
YORUBA	3	1%
Total Responses	554	





Race/Ethnicity (prepopulated, hidden)		
Responses	Count	%
White	317	57%
Asian	97	18%
American Indian or Alaskan Native	16	3%
Black or African American	119	21%
Native Hawaiian or Other Pacific Islander	5	1%
Total Responses	554	
Asian - 18%  American Indian or Alaskan Native - 3%  Black or African American - 21%  Native Hawaiian or Other Pacific Islander - 1%	57%	

